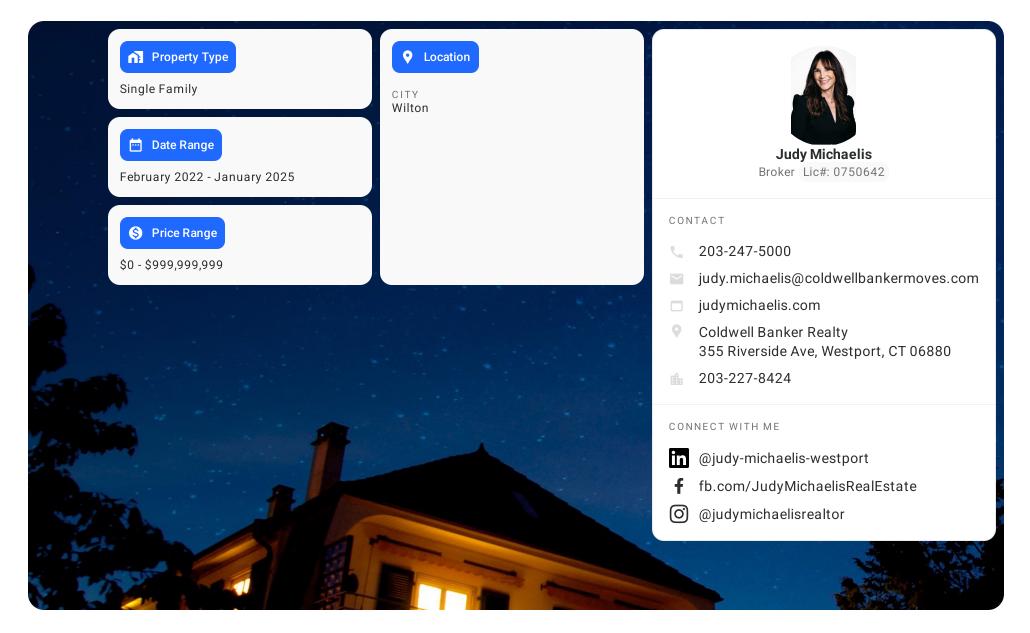


Market Trends Report January 2025





AND	į,
25	ļ
000	

 Judy Michaelis
 M: 203-247-5000

 Broker
 Lic#: 0750642

judy.michaelis@coldwellbankermoves.com https://www.judymichaelis.com **City: Wilton** Price Range: \$0 -\$999,999,999 Properties: Single Family

Overview

The overview below shows real estate activity for January 2025. You will see data comparisons between January and the previous month, the last three months and January 2024.

	Monthly Trends					
Overview	YTD Avg.	January	December	Oct Dec.	Jan. 2024	
New Listings	7	7	3	9	ç	
Average Sales Price per Square Foot	359	359	360	361	358	
Average Days on Market	113	113	63	51	50	
Number of Properties for Sale	18	18	22	38	20	
Average List Price	\$1,560,711	\$1,560,711	\$1,447,400	\$1,439,042	\$1,594,590	
Median List Price	\$1,367,500	\$1,367,500	\$1,342,500	\$1,235,500	\$1,267,000	
Average Sales Price	\$1,145,625	\$1,145,625	\$1,319,714	\$1,358,363	\$1,053,482	
Median Sales Price	\$1,227,500	\$1,227,500	\$935,000	\$1,130,833	\$955,000	
Sales Price / List Price Ratio	103.39%	103.39%	101.58%	103.17%	101.15%	
Number of Properties Sold	12	12	21	19	27	
Month's Supply of Inventory	1.5	1.5	1.05	2.11	0.74	
Absorption Rate	0.67	0.67	0.95	0.57	1.35	

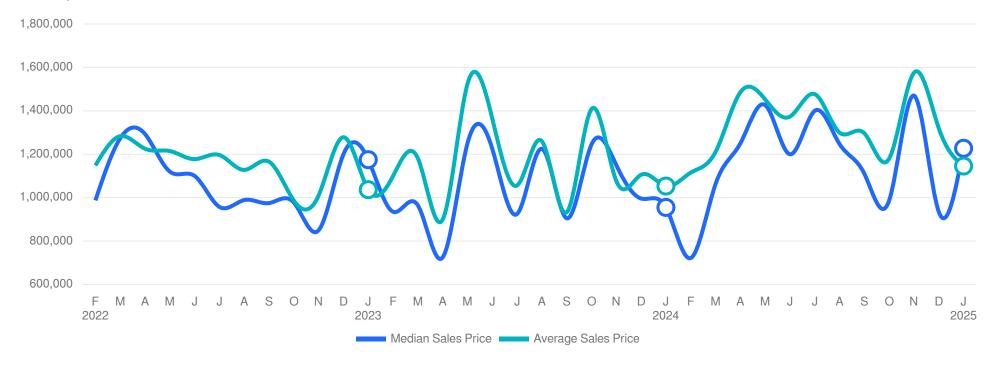




elis M: 203-247-5000 Lic#: 0750642 judy.michaelis@coldwellbankermoves.com https://www.judymichaelis.com **City: Wilton** Price Range: \$0 -\$999,999,999 Properties: Single Family

Average & Median Sales Price

The median sales price in January 2025 was \$1,227,500, up 31.28% from \$935,000 from the previous month and 28.53% higher than \$955,000 from January 2024. The January 2025 median sales price was at its highest level compared to January 2024 and 2023. The average sales price in January 2025 was \$1,145,625, down -13.19% from \$1,319,714 from the previous month and 8.75% higher than \$1,053,482 from January 2024. The January 2025 average sale price was at its highest level compared to January 2024. The January 2025 average sale price was at its highest level compared to January 2024.



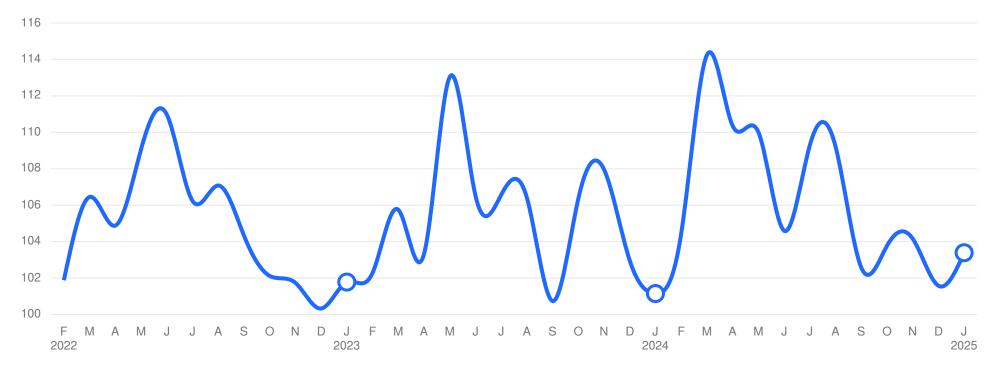




elis M: 203-247-5000 Lic#: 0750642 judy.michaelis@coldwellbankermoves.com https://www.judymichaelis.com **City: Wilton** Price Range: \$0 -\$999,999,999 Properties: Single Family

Sales Price / List Price Ratio

The sales price/list price ratio is the average sale price divided by the average list price for sold properties expressed as a percentage. If it is above 100%, homes are selling for more than the list price. If it is less than 100%, homes are selling for less than the list price. The January 2025 sales price/list price ratio was 103.39%, up from 101.58% from the previous month and up from 101.15% from January 2024.







elis M: 203-247-5000 Lic#: 0750642 judy.michaelis@coldwellbankermoves.com https://www.judymichaelis.com **City: Wilton** Price Range: \$0 -\$999,999,999 Properties: Single Family

Number of Properties Sold & Absorption Rate

The number of properties sold in January 2025 was 12, down -42.86% from 21 from the previous month and -55.56% lower than 27 from January 2024. The January 2025 sales were at a mid level compared to January 2024 and 2023. Absorption rate is the avg number of sales per month divided by the total number of available properties.



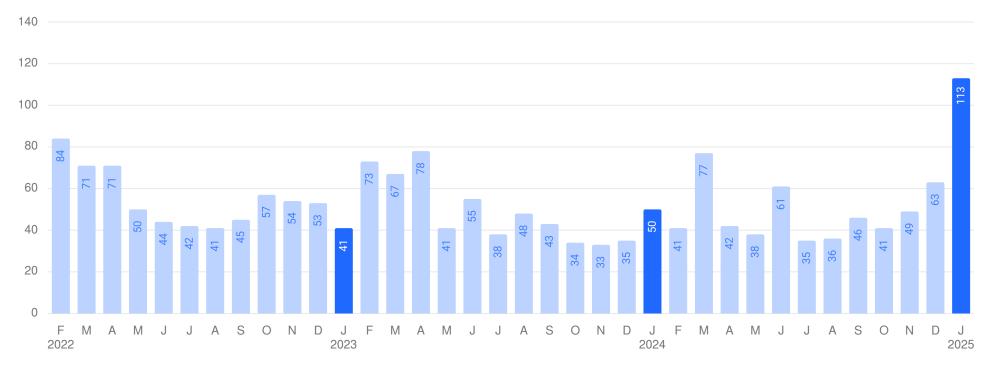




M: 203-247-5000 Lic#: 0750642 judy.michaelis@coldwellbankermoves.com https://www.judymichaelis.com **City: Wilton** Price Range: \$0 -\$999,999,999 Properties: Single Family

Average Days on Market

The average days on market (DOM) is the number of days a property is on the market before it sells. An upward trend in DOM tends to indicate a move towards a buyer's market, a downward trend tends to indicate a move towards seller's market. The DOM for January 2025 was 113 days, up 79.37% from 63 days from the previous month and 126.00% higher than 50 days from January 2024. The January 2025 DOM was at its highest level compared with January 2024 and 2023.



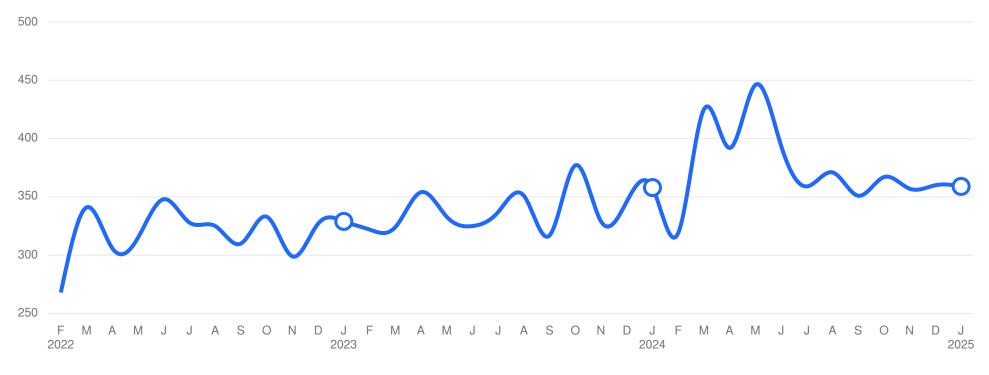




elis M: 203-247-5000 Lic#: 0750642 judy.michaelis@coldwellbankermoves.com https://www.judymichaelis.com **City: Wilton** Price Range: \$0 -\$999,999,999 Properties: Single Family

Average Sales Price per Square Foot

The average sales price per square foot is a more normalized indicator for the direction of property value. The sales price per square foot in January 2025 was \$359, equal to the previous month and equal to January 2024.







M: 203-247-5000 Lic#: 0750642 judy.michaelis@coldwellbankermoves.com https://www.judymichaelis.com **City: Wilton** Price Range: \$0 -\$999,999,999 Properties: Single Family

Inventory & MSI

The number of properties for sale in January 2025 was 18, down -18.18% from 22 from the previous month and -10.0% lower than 20 from January 2024. The January 2025 inventory was at its lowest level compared with January 2024 and 2023. A comparatively lower MSI is more beneficial for sellers while a higher MSI is better for buyers. The January 2025 MSI of 1.5 months was at a mid level compared with January 2024 and 2023.





Ì	1
1	
2	1918

Judy Michaelis M Broker Li

is M: 203-247-5000 Lic#: 0750642 judy.michaelis@coldwellbankermoves.com https://www.judymichaelis.com **City: Wilton** Price Range: \$0 -\$999,999,999 Properties: Single Family

New Listings

The number of new listings in January 2025 was 7, up 133.33% from 3 from the previous month and -22.22% lower than 9 from January 2024. The January 2025 listings were at its lowest level compared to January 2024 and 2023.

